



CareLink Mobile Practice Manager

SCHEDULING QUICK START GUIDE

CareLink Scheduling Quick Start

- Portal Areas and Functions
- Menu Bar and User Roles
- Scheduling Module
- Practitioner Mobile Site
- CareLink Workbooks

See our scheduling how to video at https://www.youtube.com/watch?v=A8ZN8dt0LYo



Getting Started with CareLink

PORTAL AREAS AND FUNCTIONS

Administrator Portal Logon

- Managing patients
- Patient Scheduling
- New Patient and Reminder Workbooks
- Reports

Mobile Practitioner Site

- Mobile Phone Version of CareLink optimized for Practitioners on the Go
- View Practitioner schedule for day
- Turn by Turn Directions
- Appointment check in

Administrator Logon*

https://domain.mymobilepracticemanager.com/carelink/admin/

Practitioner Mobile Site Logon*

https://domain.mymobilepracticemanager.com/mobile/



^{*}replace domain with link provided during your account set-up

Getting Started with CareLink

MENU BAR AND USER ROLES

The menu bar contains links to all pages within CareLink Click on Heading to View Page Details

cspears sysadmin | Workbooks Patients Schedule Maps Reports Practitioners Users Configuration Logs

Different Roles have different access rights Currently there are 5 Roles:

Sysadmin: Access to all functions and site configuration settings. Can create, edit, and delete users, export patients, system logs

Practitioner: Access to patient functions, scheduling, mobile site

Office: Access to all patient and scheduling functions only



Patient Scheduling

FEATURE SET

CareLink has the following patient scheduling features

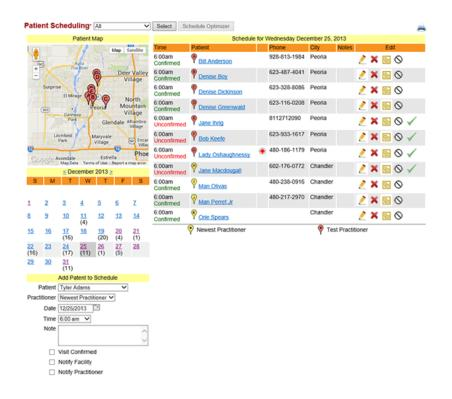
- Map driven patient scheduling
- Minimize driving distance with schedule optimizer
- One click bulk patient scheduling
- Set patient visit frequency
- View reports of patients overdue or soon overdue for visit
- Confirm scheduled visits and notify facility or patients electronically about an upcoming visit
- Add visits to your Outlook calendar
- Mark visits as "no shows"
- Monthly visits report by provider



Patient Scheduling

SCHEDULING BASICS

- To view schedule or add patient to schedule go to Schedule Tab
 - Add patients to schedule
 - Change schedule and confirm appointments
 - View and print practitioners daily schedule
 - View patients overdue for a visit based on patient visit frequency

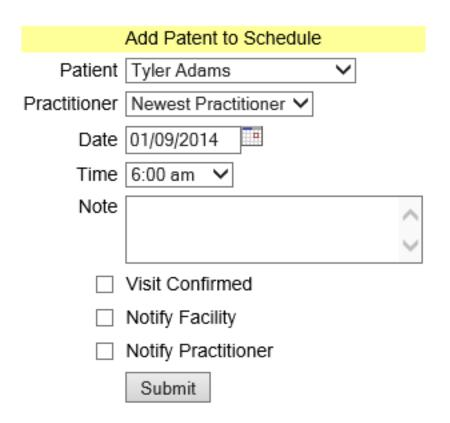




Patient Scheduling

HOW TO SCHEDULE A PATIENT

- Schedule includes practitioner, patient, date, time
- Scheduled visits can be confirmed or downloaded to a providers Outlook calendar
- You can also include notes related to a visit
- Notify Facility or Practitioner of visit

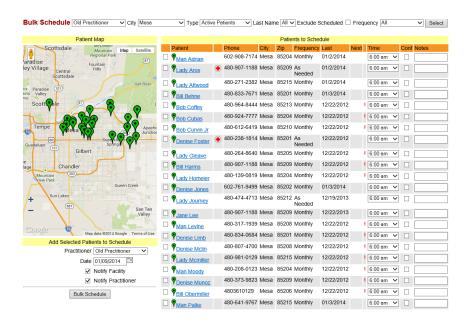




Patient Bulk Scheduling

SCHEDULE MANY PATIENTS AT ONCE FOR THE SAME DAY

- Schedule more than 1 patient at a time for a practitioner using the 'Bulk Scheduler'
- Click patients you wish to schedule and date
- Can use filters to view patients by city, practitioner, etc..





Recurring Scheduling

- You can set patients up for recurring scheduling if you wish and schedule them up to 52 weeks out
- Click on the icon on the patient page or schedule-> recurring
- Fill in details of recurring scheduling event

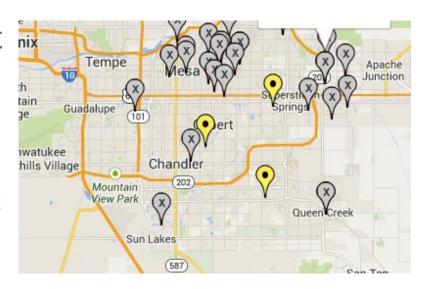
Add Recurring Schedule
Patient Test Test
Practitioner Central Practitioner V
Visit Start Time 6:00 am ✓
Visit Duration 1 Hours ✓
Start Date 08/19/2014
Recur Frequency Every Week 💙
Recur Number of Weeks 1 Weeks 🗸
Recurring Days Sunday
☐ Monday
☐ Tuesday
☐ Wednesday
☐ Thursday
☐ Friday
☐ Saturday
Schedule Note
<u> </u>
Visit Confirmed □
_
Create Recurring Schedule Cancel



Using the Schedule Optimizer

MINIMZE DRIVING DISTANCE WITH SCHEDULE OPTIMIZER

- In schedule page select a date and practitioner with 1 or more patients scheduled
- Schedule Optimizer button will show current schedule and other potential patients to schedule sorted by closest driving distance
- Click and send them to bulk scheduler to complete the scheduling process

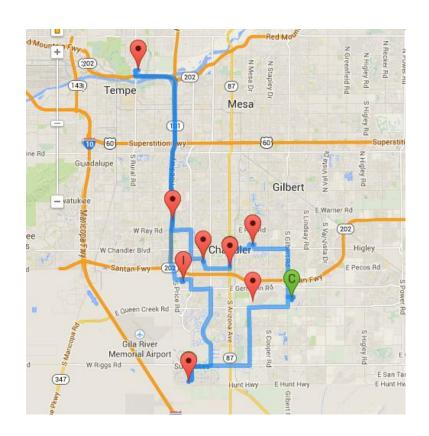




Using the Driving Optimizer

MINIMZE DRIVING DISTANCE WITH DRIVING OPTIMIZER

- The Driving Optimizer will show the optimal driving directions for the day's schedule
- Select start and end location and patient stops
- Add practitioners
 home address to
 show as start and end
 point





Appointment Optimizer

SCHEDULE PATIENT APPOINTMENT TIMES BASED ON DRIVING ROUTE

- The Appointment optimizer is found from the driving optimizer and scheduling page
- Shows optimal order to visit patients
- Can update all appointment times to optimal order in one click

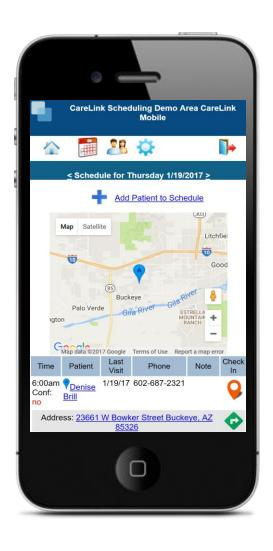


Orde	Patient	Address	Schedule Note	Current Appointment Time	Duration	Edit Appointment Time		
P	D. Thicklin		Monthly visit//left message, patient in hospital. will call first thing Tuesday to see if patient home RB	6:00am	1 Hour	6:00 am	∨ Upd	ate
9	B. Oetjen	1002 E. Bluebell Ln. Tempe	Monthly visit//confirmed RB	6:00am	1 Hour	6:00 am	∨ Upd	ate
P	S. Thammasack	1002 E Bluebell Ln. Tempe	Monthly visit//confirmed RB	6:00am	1 Hour	6:00 am	∨ Upd	ate
P	A. Corbett	5135 E. Halfmoon Dr Phoenix	Incomplete emptying of bladder due to benign prostatic hypertrophy	6:00am	1 Hour	6:00 am	∨ Upd	ate
P	S. Packard	5135 E. Halfmoon Dr. Phoenix	Monthly visit//confirmed RB	6:00am	1 Hour	6:00 am	~ Upd	ate
9	P. Watson	3830 E Lakewood Pkwy Phoenix	Monthly visit//confirmed RB	6:00am	1 Hour	6:00 am	∨ Upd	ate



Practitioner Mobile Site

MOBILE SITE FOR PRACTITIONERS ONLY



Mobile Scheduling Page Functions

- View Today's schedule ordered by patient appointment time
- See Today's schedule on a map
- "Check in" to an appointment lets office staff know you have arrived
- Get Driving Directions from your current location
- Add patients to your schedule



Using Workbooks

USING CARELINK WORKBOOKS

Schedule Module Workbooks

- 1. New Patient Workbook: Manage eligibility, referral source and scheduling of new patients
- 2. Reminder Workbook: Set reminders for future events for a given patient



Questions?



